



### **DESCRIPTION**

The NVS-IP100010AM is a multi-zone IP paging amplifier. It is integrated with pre-amplifier function, bass and treble controls are provided to adjust the sound effect and volume of each audio channel. Automatic cooling system ensures the extreme quite sound system. To meet any application scene, such as supermarket, office building, school, etc., it offers multiple external audio interfaces.

#### **FEATURES**

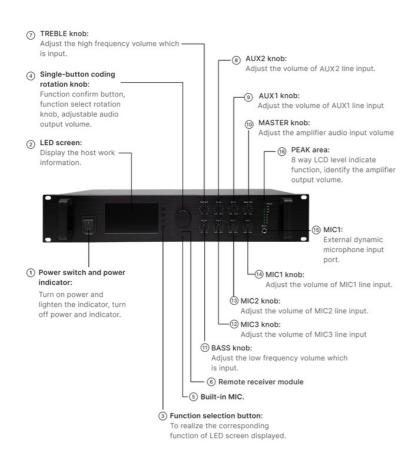
- Durable 2U rack design
- Equipped with 4.3-inch TFT colour LCD screen and control knob
- Supports infrared remote control
- $_{\odot}$  Multiple status indicator lights on the front panel for easier maintenance
- $\odot$  Built-in digital Class-D 130W amplifier compatible with 100V and 8-16  $\Omega$  loudspeakers
- Comprehensive protection circuitry against overload and overheating
- Four independently controlled output zones for targeted broadcasting
- Built-in clock chip for server-independent timed broadcasting, with programs uploaded to a local SD card
- $_{\odot}$  Built-in mic and speaker for two-way intercom function
- Support relay I/O port to connect with the firm alarm systems

Specifications		
Model	NVS-IP100010AM	
Power Supply	AC 220V, 50Hz	
Rated Power Output	130W	
Power Consumption	≤170W	
Audio Codec	MP2, MP3, PCM, ADPCM	
Signal to Noise Ratio	Mic Input 01: ≥65dB, Mic Input 02/03: ≥80dB	
	Aux Input 01/02: ≥82dB	
Audio Sampling & Bit Rate	8kHz~44.1kHz, 16bit, 8kbps~320kbps	
Total Harmonic Distortion	≤0.5% at 1kHz, 1/2 rated output	
Frequency Response	Mic Input 01: 80Hz~14kHz, Mic Input 02/03: 60Hz~16kHz	
	Aux Input 01/02: 60Hz~16kHz	
Network Interface	10BASE-T/ 100BASE-TX RJ45	
Network Protocol	HTTP, TCP/IP, UDP, ARP, ICMP, IGMP	



Configuration Method	Web Interface or DevConfig Tool
Mounting Method	2U Rack-Mounted
Installation	Dry Indoor Locations Only
Environment	
Operating	-10°C~+50°C (14°F~122°F)
Temperature	
Operating Humidity	≤90% RH (Non-Condensing)
Heat Dissipation	Automatic start of the built-in fan when the temperature of the radiator exceeds 55 °C, forced air
	cooling from front to back
Protection	Over-Current Protection, Short-Circuit Protection, Overload Protection, Thermal Protection
Front Panel Material	Aluminium Alloy
Housing Material	Surface-Treated Steel Plate
Colour	Black
Product Dimensions	483x430x88 mm
Product Weight	7.5 Kg
Packaging	Carton Box
Packed Dimensions	560x530x170 mm
Packed Weight	9.5 Kg

#### **FRONT PANEL**





#### **REAR PANEL**



#### ① MIC 2、 MIC 3:

External condenser microphone.

#### 2 Network input port :

To connect with Ethernet switch

#### ③ SD card insert port :

To storage timed task file.

#### 4 AUX 1, AUX 2 Line input port :

To connect to external audio sources equipment.

#### (5) AUX Line output port :

To connect to legacy amplifier with impedence  $600\Omega\text{--}10k\Omega.$ 

#### ® Relay output 01/02 port :

3-Pin Pluggable Terminal Block (3.81mm Pitch, AWG 26-16), Normally Open (NO) or Normally Closed (NC) Dry Contact.

#### 7 Relay input 01/02/03 port:

2-Pin Pluggable Terminal Block (3.81mm Pitch, AWG 26-16), Normally Open (NO) Dry Contact

# (9) Speaker Output (100V、8Ω~16Ω) port :

2-Pin Screw Terminal Block, connecting and driving 100V constant-voltage passive speakers ; 2-Pin Screw Terminal Block, connecting and driving  $8\Omega$  constant-resistance passive speakers (total impedance between  $8\Omega$ ~16 $\Omega$ ).

#### ® Multi-Zone Speaker Output (100V)port :

5-Pin Screw Terminal Block, connecting and driving 100V constant-voltage passive speakers with zoning options .

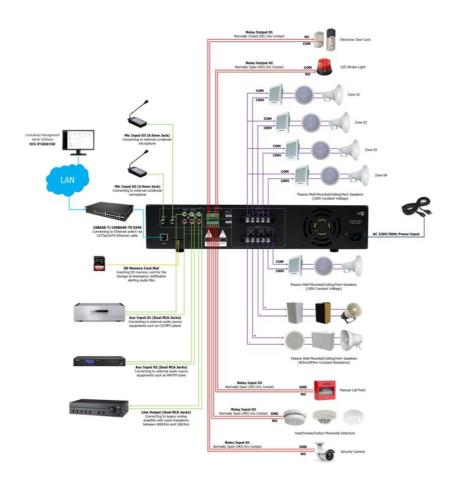
#### 10 Cooling fan

### 11 AC220V power input port

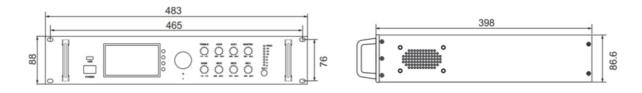
- 12 Fuse
- (13) GND



## **CONNECTION DIAGRAM**



## **DIMENSION**



## **ORDERING INFORMATION**

Part Number	Description	Standard Quantity
NVS-IP100010AM	4 Zone IP Based Mixer Amplifier 130W	01

# **NVS-IP100010AM**



# 4 Zone IP Based Mixer Amplifier 130W

## **ACCESSORIES INFORMATION**

Description	Standard Quantity
6 Pin Pluggable Terminal Block Connector (3.81mm Pitch, AWG 26 16)	02
Flat Head Screw & Washer	04
Quick Installation Guide	01
Quality Certificate & Warranty Card	01
Power Cord	01